ystadegau ar gyfer cymru statistics

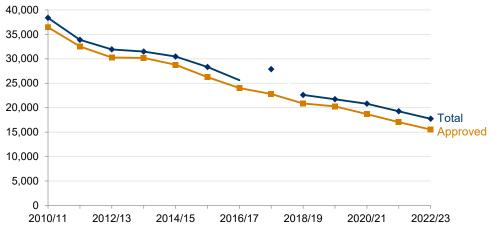
Statistical Bulletin





Education Maintenance Allowances Awarded in Wales, 2022/23

Chart 1: Trends in applications and approvals by academic year



Note: In 2017/18, a number of candidates who were no longer eligible for EMA were incorrectly included in the total applications figure. Care should therefore be taken when comparing this data point with any other years

Source: Student loans Company

Main points

The number of both

approvals has shown

a downward trend

applications and

since 2010/11

Education Maintenance Allowances Awarded in Wales, 2022/23



15.545

In 2022/23, 15,545 (88%) of applications were approved, 1,470 (8%) were rejected and 720 (4%) were incomplete



Of the approved applications, 8,155 (52%) were from first vear claimants

Source: Student loans Company

29 November 2023 SB 40/2023

About this bulletin

Education Maintenance Allowance (EMA) is a scheme providing young people who wish to continue in education after school leaving age with an incentive to earn awards through good attendance and achieving agreed objectives.

The data included here are obtained from Student Loans Company (SLC). Unless otherwise stated, figures are for the 2022/23 academic year, at the end of August 2023.

In this bulletin

EMA Awarded by:

| <u>Work stage</u> | 3 |
|-------------------------|----|
| Household income | 4 |
| <u>Age</u> | 5 |
| Learning centre type | 6 |
| <u>Gender</u> | 6 |
| <u>Year of claimant</u> | 7 |
| <u>Notes</u> | 8 |
| <u>Quality</u> | |
| Information | 10 |
| Further details | 13 |
| | |

Statistician: Dhilia Chiwara ~ 0300 025 3358 ~ HigherEducationAndStudentFinance.Stats@gov.wales

EMA Helpline: 0300 200 4050 Press enquiries: 0300 025 8099 Public enquiries: 0300 025 5050 Twitter: @StatisticsWales

Policy and operational context

Education Maintenance Allowance (EMA) is a scheme providing young people from certain households who wish to continue in education after school leaving age with an incentive to earn awards through good attendance and achieving agreed objectives.

The scheme is available to 16 to 18 year olds but entitlement may be extended beyond this if they have not already received 3 years of EMA. For more information on eligibility, see the <u>Notes</u> section.

Trends in applications and approvals for EMA provided in this release should be considered against the context of trends in the eligible cohort (of mainly 16 to 18 year olds), their participation in education and training, and their household income levels (since EMA is means-tested). The household income thresholds for eligibility have remained the same since 2011/12. Student numbers for 16 to 18 year olds were declining from 2016/17 but saw an increase in 2019/20. The numbers appear to be increasing in 2022/23 and 2023/24 but these are based on projected figures so should be treated with caution. Student numbers for 2015/16 to 2020/21are taken from the Lifelong Learning Wales Record (LLWR). From 2021/22 onwards, the figures are estimates based on pupil numbers in maintained schools or further education.

| 2015/16 | 2016/17 | 2017/18 | 2018/19 | 2019/20 | 2020/21 | 2021/22 | 2022/23(e) | 2023/24(e) |
|---------|---------|---------|---------|---------|---------|---------|------------|------------|
| 64,190 | 60,845 | 59,715 | 57,130 | 58,960 | 60,615 | 59,845 | 61,720 | 63,025 |

(e) Estimate

Note that these projections are for further education institutions and maintained secondary and special schools, counting full time students with at least a 10 week expected duration. Independent schools are excluded.

Applications received by current work stage

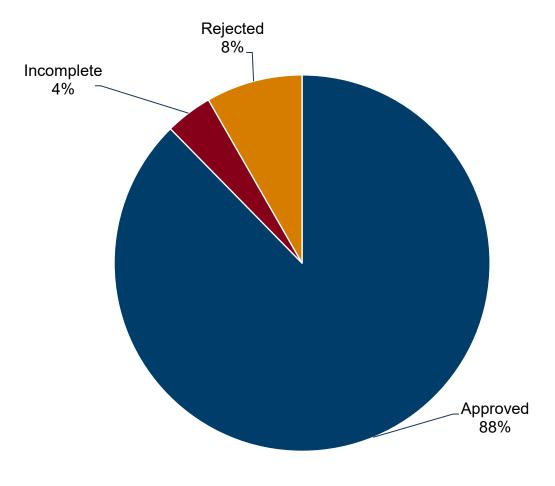


Chart 2: Applications received by current work stage, as at 31 August 2023.

Source: Student Loans Company

As at 31st August 2023, 88% of applications received had been approved and 8% had been rejected. 4% were incomplete (either 'missing information' such as no date of birth included or 'missing evidence' such as no birth certificate attached). There were very few in the 'Other' category this year.

Table 1: Applications by current work stage (a)

| Work stage | 2018/19 | 2019/20 | 2020/21 | 2021/22 | 2022/23 |
|---------------------------|---------|---------|---------|---------|---------|
| Approved | 20,855 | 20,280 | 18,690 | 17,035 | 15,545 |
| of which received payment | 20,640 | 20,085 | 18,480 | 16,870 | 16,870 |
| Rejected | 875 | 775 | 1,500 | 1,585 | 1,470 |
| Incomplete (b) | 855 | 635 | 615 | 645 | 720 |
| Other (c) | 25 | 40 | 10 | 5 | 5 |
| Total | 22,610 | 21,730 | 20,815 | 19,265 | 17,740 |
| of which are renewals (d) | 11,485 | 11,025 | 10,850 | 17,190 | 8,640 |

Source: Student Loans Company

(a) As at 31st August

(b) These include applications that have "missing information" (e.g. no date of birth included) or "missing evidence" (e.g. no birth certificate attached)

(c) These include applications that are in one of the following workstages: assessed; awaiting rejection; data capture incomplete; failed assessment; validated; verified (as defined by SLC).

(d) Applicants who also applied for an allowance in previous academic year

Approved applications for 2022/23 made up 88% (15,545) of the total 17,740 applications.

Approved applications by household income threshold

Table 2: Approved applications by household income and number of dependents (a)

| | 2018/19 | 2019/20 | 2020/21 | 2021/22 | 2022/23 | |
|-----------------------------|---------|-------------------------------|---------|---------|---------|--|
| One dependent (b) | 15,860 | 15,230 | 13,940 | 12,775 | 11,605 | |
| More than one dependent (c) | 5,000 | 5,050 | 4,710 | 4,260 | 3,750 | |
| Unknown | 0 | 0 | 0 | 0 | 0 | |
| Total | 20,855 | 20,280 | 18,650 | 17,035 | 15,355 | |
| (a) As at 31st August 2023 | | Source: Student Loans Company | | | | |

(b) Household income up to £20,817

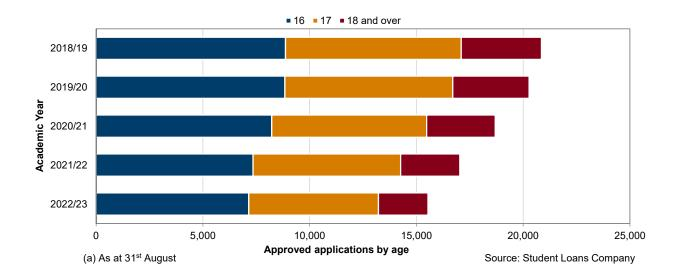
(c) Household income up to £23,077

There are two different household income thresholds, which are based on the student's family circumstances. See Notes page for more information about household income criteria.

In 2022/23, the numbers approved using the lower household income threshold fell by 510 (12%). The number approved from the higher threshold declined by 1,170 (9%).

Approved applications by age





In 2022/23, 46% of approved applications were from 16 year olds, an increase compared to last year. 39% of approved applications were from 17 year olds and the remaining 15% of approved applications were from applicants aged 18 and over.

Relating this data to the LLWR population estimate data referred to in 'Policy and operational context', 29% of 18 year old learners received EMA whilst 23% of 16 to 17 year olds received EMA.

Approved applications by learning centre type.

| | 2021/22 | | | | | 2022/2 | 23 | |
|----------------------------|---------|-------|-------|--------|-------|--------|-------|--------|
| | 16 | 17 | 18+ | Total | 16 | 17 | 18+ | Total |
| Further education college: | 5,155 | 4,685 | 2,520 | 12,360 | 5,190 | 4,375 | 2,120 | 11,680 |
| Males | 2,600 | 2,280 | 1,290 | 6,170 | 2,575 | 2,170 | 1,010 | 5,755 |
| Females | 2,560 | 2,405 | 1,230 | 6,195 | 2,615 | 2,205 | 1,105 | 5,925 |
| Secondary school: | 2,030 | 2,040 | 120 | 4,190 | 1,815 | 1,550 | 70 | 3,435 |
| Males | 910 | 855 | 55 | 1,825 | 975 | 900 | 35 | 1,910 |
| Females | 1,120 | 1,185 | 65 | 2,365 | 840 | 650 | 40 | 1,525 |
| Other learning centre: | 160 | 190 | 130 | 480 | 145 | 150 | 130 | 425 |
| Males | 105 | 115 | 90 | 310 | 45 | 55 | 40 | 140 |
| Females | 60 | 75 | 40 | 170 | 100 | 95 | 90 | 285 |
| All learning centres: | 7,350 | 6,915 | 2,770 | 17,035 | 7,145 | 6,075 | 2,320 | 15,545 |
| Males | 3,615 | 3,250 | 1,440 | 8,305 | 3,595 | 3,125 | 1,085 | 7,805 |
| Females | 3,735 | 3,660 | 1,335 | 8,730 | 3,555 | 2,950 | 1,235 | 7,735 |

Table 3: Approved applications by age, learning centre type, gender and year (a)

(a) As at 31st August

Source: Student Loans Company

- 11,680 students attending further education colleges had their applications approved, accounting for 75% of all approved applications.
- 3,435 students attending secondary schools had their applications approved, accounting for 22% of all approved applications.
- The remaining 425 (3%) approved applications were for students attending other learning centres (special schools, independent schools and grammar schools).

Approved applications by gender

Table 4: Approved applications by gender and year (a)

| | 2018/19 | 2019/20 | 2020/21 | 2021/22 | 2022/23 |
|--------------|---------|---------|---------|---------|---------|
| All students | 20,855 | 20,280 | 18,690 | 17,035 | 15,545 |
| Male | 10,310 | 10,110 | 9,085 | 8,305 | 7,805 |
| Female | 10,545 | 10,165 | 9,605 | 8,730 | 7,735 |

(a) As at 31st August

7,735 (50%) of approved applications came from female students; this percentage has stayed approximately the same since 2018/19.

Source: Student Loans Company

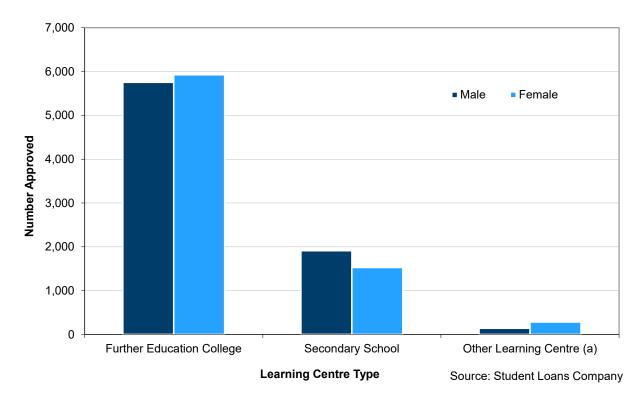


Chart 4: Approved applications by learning centre type and gender, 2022/23 (a)

(a) "Other learning centres" comprises of Special schools, Independent schools and Grammar schools.

The number of approved applications in further education colleges was 51% from females compared to 49% males. In secondary schools, the proportion of applications from males was greater (56%) than for females (44%). 67% of approved applications from students attending other learning centres were from male students.

Approved applications by year claiming EMA

| | 2018/19 | 2019/20 | 2020/21 | 2021/22 | 2022/23 |
|--------------------|---------|---------|---------|---------|---------|
| Total | 20,855 | 20,280 | 18,690 | 17,035 | 15,545 |
| Year claiming EMA: | | | | | |
| First | 10,080 | 10,050 | 9,185 | 8,300 | 8,155 |
| Second | 7,950 | 7,540 | 7,060 | 6,535 | 5,720 |
| Third | 2,825 | 2,685 | 2,445 | 2,200 | 1,670 |
| Fourth | 0 | 0 | 0 | * | 0 |

Table 5: Approved applications by year claiming EMA (a)

(a) As at 31st August

* The data item is disclosive or not sufficiently robust for publication (more than 0, less than 5)

In 2022/23, 8,155 (52%) approved applications were from first year claimants.

Source: Students Loan Company

Notes

1. EMA eligibility criteria

Full criteria can be found on the Student Finance Wales website

Student criteria

- Aged 16, 17 or 18 years old¹ on 31st August at the start of the academic year
- Has a bank or building society current account
- Meets the nationality/residency criteria.

Course criteria

- Studying full-time at a school; or studying at least 12 guided hours a week at a recognised further education institution
- Studying an academic or vocational course up to and including level 3 (eligible academic or vocational course include GCSEs, A-Levels, BTECs, NVQs, GNVQs and Basic Skills courses)
- Studying an eligible course that lasts at least 10 weeks.

Household income criteria

- Evidence of household income in the prior tax year determines whether a student will be eligible for an EMA.
- There are two different household income thresholds, which are based on the student's family circumstances. Students will not be able to receive EMA if their household income is above the threshold levels.

| Family circumstances | Household income threshold |
|--|----------------------------|
| There is one dependent child in the household | £0 - £20,817 |
| There are one or more dependants aged 16 or under in the household | £0 - £23,077 |
| There are one or more dependants aged 20 or under in full-time education or training and eligible for child benefit in the household | £0 - £23,077 |

2. Data source

EMA applications and payments are administered by the <u>Student Loans Company</u> (SLC). Data held on EMA students is entered by SLC staff onto an administrative database for the purpose of assessing and paying EMA to students. This data is also stored in a management information data warehouse for the purpose of management reporting, operational performance reporting, audit of processes, statistics, future policy planning and forecasting.

Data collection

The data in this release were collected via the SLC management information system and were extracted on 5 October 2023. All information is based on applications received by 31st August 2023.

¹ Entitlement may be extended beyond this if they have not already received 3 years of EMA.

Validation and verification

Processes and systems which enable customer and application assessment data to be held electronically are subject to periodic audit and integrity checks. SLC Internal Audit ensures that the processes governing data entry and application assessment are adhered to. Data integrity validation rules are used to identify and correct errors in data. Management Information extracted from SLC systems are subject to quality assurances prior to distribution: statisticians within the Welsh Government review the data and query any anomalies with the SLC before tables are published.

Publication

Once the data has been finalised, the release is compiled and the key points and commentary are drafted. The release is independently checked and a final sense check is carried out by the relevant statistician prior to publication on the website.

Disclosure control and confidentiality

All the figures are rounded to the nearest 5 for confidentiality. Where figures have been rounded there may be an apparent discrepancy between the sum of the constituent items and the total.

The following symbols are used in the tables:

- the data item is not exactly zero but is less than half the final digit shown.
- . the data item is not applicable.
- .. the data item is not available.
- * the data item is disclosive or not sufficiently robust for publication.

3. Definitions

3.1 Change in applicant circumstances

The data represented in this release refer to applicants' most recent learning agreement. Therefore, if an applicant has attended more than one type of learning centre, to avoid doublecounting they are only included under their most recent status.

4. Equal opportunities

5,705 equal opportunities monitoring forms were received in 2022/23 which equates to 32% of all applications received. It is not known whether these applications have been approved, rejected or are currently being processed since the data are disassociated from the application process, and not all forms are fully completed.

The data of applications for which an equal opportunities form was completed as of 1 November 2023 show that:

- 12% classed themselves as disabled.
- 2% said they were Black or British Black.
- 9% made up the groups who were of Mixed race, Asian or British Asian and 'Chinese or other ethnic origin group.
- 90% classed their ethnicity as White.
- 0.5% described themselves with multiple ethnicities.

Quality information

This section provides a summary of information on this output against five dimensions of quality: Relevance, Accuracy, Timeliness and Punctuality, Accessibility and Clarity, Comparability and Coherence.

Relevance

The statistics are used both within and outside the Welsh Government to monitor educational trends and as a baseline for further analysis of the underlying data. Some of the key users are:

- ministers and the Members Research Service in the National Assembly for Wales;
- officials in the Welsh Government;
- Other government departments;
- Further Education Institutions, Work-Based Learning providers, schools and local authorities;
- Wales Audit Office;
- students, researchers, academics and universities;
- individual citizens, private companies, and the media.

These statistics are used in a variety of ways. Some examples of these are:

- advice to Ministers;
- to inform and evaluate the education policy-making process in Wales;
- to forecast future expenditure of student support schemes in Wales.

Accuracy

Statisticians within the Welsh Government review the data and query any anomalies with the Student Loans Company before tables are published. The figures in this release reflect the final position as at the end of the 2022/23 academic year (31st August 2023), and are correct as 5 October 2023.

Looking at previous years' data, it is possible to estimate how close provisional data are to final data. Below is a table showing the percentage increase/decrease seen between each month's update of approved applications, compared with final (end of August) figures, published in September:

Percentage change between provisional monthly and final data (as at 31 August)

| Academic year | Nov | Dec | Jan | Feb | Mar | Apr | Мау | Jun | Jul | Aug |
|---------------|-------|------|------|-------|-------|-------|-------|-------|------|------|
| 2016/17 | 8.4% | 3.6% | 1.4% | 0.6% | 0.1% | -0.2% | -0.4% | -0.5% | 0.1% | 0.0% |
| 2017/18 | 3.9% | 1.8% | 0.5% | 0.4% | -0.1% | -0.3% | -0.6% | -0.5% | 0.1% | 0.0% |
| 2018/19 | 5.5% | 3.1% | 1.4% | 0.9% | 0.1% | -0.2% | -0.5% | 0.1% | 0.1% | 0.0% |
| 2019/20 | 3.4% | 1.1% | 0.3% | 0.4% | 0.1% | -0.1% | -0.2% | 0.1% | 0.1% | 0.0% |
| 2020/21 | -0.4% | 2.8% | 1.1% | 0.4% | -0.2% | -0.6% | -1.0% | 0.1% | 0.1% | 0.0% |
| 2021/22 | 4.4% | 1.8% | 0.1% | -0.4% | -0.7% | -0.9% | -1.0% | -0.5% | 0.1% | 0.0% |
| 2022/23 | 9.7% | 4.9% | 1.3% | 0.2% | -0.9% | -1.3% | -1.7% | -1.6% | 0.1% | 0.0% |

Timeliness and punctuality

For academic year 2022/23, the first monthly publication on the number of EMA applications was released in December 2022, relating to applications up until the end of November 2022. Monthly updates during a given academic year are published as soon as possible on <u>StatsWales</u>, a few weeks following the end of a given month, and according to a planned and pre-announced series of publication dates. Data in this release refers to final 2022/23 data.

Accessibility and clarity

This statistical release is pre-announced and then published on the Statistics section of the Welsh Government website. It is accompanied by more detailed tables on StatsWales, a free to use service that allows visitors to view, manipulate, create and download data.

Comparability and coherence

Exceptionally, a student may continue to be eligible for EMA at 19 years of age. These are the approximate numbers of such students in recent years:

| 2014/15 | 2015/16 | 2016/17 | 2017/18 | 2018/19 | 2019/20 | 2020/21 | 2021/22 | 2022/23 |
|---------|---------|---------|---------|---------|---------|---------|---------|---------|
| 250 | 285 | 275 | 255 | 230 | 175 | 165 | 155 | 120 |

There can be a drop in approved EMA applications, often in the Spring of the academic year. This is due to the annual exercise carried out by SLC to sample check a proportion of those returning EMA applicants who have chosen to self certify their income and assess the application against the applicants' previous years income evidence. If the applicant later fails to provide evidence of household income (if requested) then they will be assumed to no longer be eligible for support. Students meeting the eligibility criteria qualify for an award of £40 per week. EMA rate increased from £30 to £40, from April 2023.

<u>Northern Ireland</u> and <u>Scotland</u> have their own EMA schemes. The EMA scheme in England has been cancelled and has been closed to new applicants since 1st January 2011. This scheme has been replaced by a <u>bursary scheme</u> which focuses on students from less wealthy households.

National Statistics status

The <u>United Kingdom Statistics Authority</u> has designated these statistics as National Statistics, in accordance with the Statistics and Registration Service Act 2007 and signifying compliance with the <u>Code of Practice for Statistics</u>.

National Statistics status means that official statistics meet the highest standards of trustworthiness, quality and public value.

All official statistics should comply with all aspects of the Code of Practice for Statistics. They are awarded National Statistics status following an assessment by the UK Statistics Authority's regulatory arm. The Authority considers whether the statistics meet the highest standards of Code compliance, including the value they add to public decisions and debate.

It is Welsh Government's responsibility to maintain compliance with the standards expected of National Statistics. If we become concerned about whether these statistics are still meeting the appropriate standards, we will discuss any concerns with the Authority promptly. National Statistics status can be removed at any point when the highest standards are not maintained, and reinstated when standards are restored.

The continued designation of these statistics as National Statistics was confirmed in a letter in 2012, following a National Statistics assessment. These statistics last underwent a <u>full assessment</u> against the Code of Practice in 2010.

Since the latest review by the Office for Statistics Regulation, we have continued to comply with the Code of Practice for Statistics, and have made the following improvements:

- Including infographics to highlight the key points on the front page
- Added the EMA Wales helpline number to the front page of the bulletin to help those who happen upon the bulletin while actually seeking claims advice
- Including additional contextual information such as trends in pupil numbers.
- Including a chart of successful applications by gender
- Including more policy context by introducing a description and link to the Well-being of Wales report
- Improved accessibility by expanding alt-text detail to all charts and tables.

Well-being of Future Generations Act (WFG)

The Well-being of Future Generations Act 2015 is about improving the social, economic, environmental and cultural wellbeing of Wales. The Act puts in place seven wellbeing goals for Wales. These are for a more equal, prosperous, resilient, healthier and globally responsible Wales, with cohesive communities and a vibrant culture and thriving Welsh language. Under section (10)(1) of the Act, the Welsh Ministers must (a) publish indicators ("national indicators") that must be applied for the purpose of measuring progress towards

the achievement of the wellbeing goals, and (b) lay a copy of the national indicators before Senedd Cymru. Under section 10(8) of the Well-being of Future Generations Act, where the Welsh Ministers revise the national indicators, they must as soon as reasonably practicable (a) publish the indicators as revised and (b) lay a copy of them before the Senedd. These national indicators were laid before the Senedd in 2021. The indicators laid on 14 December 2021 replace the set laid on 16 March 2016.

Information on the indicators, along with narratives for each of the wellbeing goals and associated technical information is available in the <u>Well-being of Wales report</u>.

Further information on the Well-being of Future Generations (Wales) Act 2015.

The statistics included in this release could also provide supporting narrative to the national indicators and be used by public services boards in relation to their local wellbeing assessments and local wellbeing plans.

Further details

The document is available at: <u>https://gov.wales/education-maintenance-allowances-ema-awarded-wales</u>

Comparable monthly data and further detailed information on EMA applications can be found on the <u>StatsWales website</u>.

Further information about the EMA scheme can be found on the Student Finance Wales website.

Related articles

The <u>Scottish Government</u> and <u>Northern Ireland Executive</u> publish statistics on recipients of EMA. <u>Student support in Wales</u>.

List of tables and data Items provided on StatsWales

i. <u>Cumulative totals of applications for EMA by academic year and work stage</u>, which provides data on EMA application on a monthly basis. This annual publication finalises data at the end of August, the monthly data for August are therefore equal to the data presented in Charts 1 and 2 above.

ii. <u>Approved applications by LEA (Local Education Authority) and type of award</u>. Only data for the £30 award has been provided since the academic year 2013/14 until April 2023 when the rate was increased to £40, other awards were discontinued in 2011/12.

iii. Approved applications by learning centre type, gender and type of award.

Next update

November 2024

The next update to the StatsWales table on monthly cumulative applications, covering November 2023 EMA data, will be on the 20^{th of} December 2023.

We want your feedback

We welcome any feedback on any aspect of these statistics which can be provided by email to <u>HigherEducationAndStudentFinance.Stats@gov.wales</u>Open Government Licence

All content is available under the <u>Open Government Licence v3.0</u>, except where otherwise stated.

